
Grand Vista

SLIDING PATIO DOORS





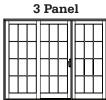


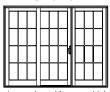
Grand Vista Patio Doors













4 Panel									
П	П								
$\Vdash \vdash$	\dashv	╟┼	- -+-						
╟┼┤	$\vdash \vdash \vdash$		┦┼┼┦						
$\Vdash \vdash$	\coprod								
Щ	Ш	$\ oldsymbol{ol}}}}}}}}}}}}}}$	_						

OXXO - French Sliding Door Only

Call Size	Exact Size	Operation	Panels
5′0″/6′8″	59-1/2" x 79-1/2"	XO or OX	2
6'0"/6'8"	71-1/2" x 79-1/2"	XO or OX	2
8'0"/6'8"	95-1/2" x 79-1/2"	X0 or 0X	2
9'0"/6'8"	107-1/2" x 79-1/2"	0X0	3
12'0"/6'8"	143-1/2" x 79-1/2"	OXXO or OXO	4
16'0"/6'8"	191-1/2" x 79-1/2"	0XX0	4

81-1/2" and 95-1/2" (Exact) height sliding doors are available for special order. Custom sizes also available as special order. X=Operable Panel, O=Fixed Panel

Thermal Performance							
Style	U-Value	SHGC	VT	CR			
Traditional PD	No Grilles / Grilles						
Super Spacer	0.28 0.28	0.30 0.27	0.57 0.50	59 59			

Testing is For Traditional Patio Door Only. Call Manufacturer for French Sliding Patio Door Test Data. SHGC=Solar Heat Gain Co-efficient. VT=Visual Transmittance, CR=Condensation Resistance

* Testing information reflects Low-E and Argon.

TRADITIONAL SLIDING DOOR FEATURES:

- 3/4"Insulated Glass featuring Tru-Warm Edge glass spacer system.
- · Fusion welded frame and sash for greater strength, durability and protection from air and water infiltration.
- · Multi-chambered frame with double weatherstripping provides strength, energy efficiency and maximum air tightness.
- Full perimeter weather strip keeps cold out and warm in.
- Integral nail-fin for airtight installation and optional J-channel.
- Easy rolling, no-jump screen includes adjustable rollers in each corner to set the screen for smooth opening and closing.
- Door is reversible prior to installation.
- The low-rise sill was designed to minimize tripping, yet keep water out.
- Optional dual action foot-lock is available.
- Double weatherstripped interlocking sashes prevent air and water leakage, as well as providing forced entry resistance.
- Matching handle set with key lock is standard other handle set colors are available.
- Four heavy duty rollers can be easily adjusted and require no lubrication or other maintenance.

FRENCH SLIDING DOOR FEATURES:

- 1" Insulated Glass featuring Tru-Warm Edge glass spacer system.
- Matching fixed lite frame for transoms and sidelites.
- 4" top rail height, 4" stile width and 6" bottom rail height offering the look of traditional french wood doors.
- Integral raised screen track for easy operation.
- All frames and sashes are structurally reinforced with aluminum.
- · Rugged aluminum sill cover.
- Meets or exceeds AAMA/NWWDA standards.
- Achieves a high AMMA DP-Rating.
- Meets Florida Building Code Requirements When Coastal Application Option is Selected





ViWinTech has Energy Star® rated doors for your area. Your Local Distributor will be able to get the proper information that you will need for Energy Star® certification.

Grille Options

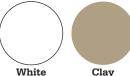




Flat 5/8" External SDL Grilles Available







Other optional exterior colors available *Clay available on Traditional door only







www.viwintech.com

02/16